LORD PRODUCT DATASHEET

3DM-GX3[®] -25-OEM

Miniature Attitude Heading Reference System

The **3DM-GX3®** -25-OEM is a high-performance, miniature Attitude Heading Reference System (AHRS), utilizing MEMS sensor technology. It combines a triaxial accelerometer, triaxial gyro, triaxial magnetometer, temperature sensors, and an on-board processor running a sophisticated sensor fusion algorithm to provide static and dynamic orientation, and inertial measurements. Its form factor is ideally suited for OEM applications.



Features & Benefits

Easiest to Integrate

- smallest, lightest industrial OEM AHRS available
- simple integration supported by SDK and comprehensive API

Best in Class

- precise attitude estimations
- high-speed sample rate & flexible data outputs
- high performance under vibration

Cost Effective

- reduced cost and rapid time to market for customer's applications
- aggressive volume discount schedule

Applications

Accurate navigation and orientation under dynamic conditions such as:

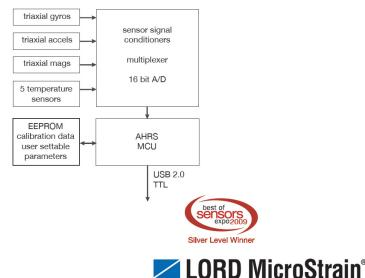
- Inertial Aiding of GPS
- Unmanned Vehicle Navigation
- Platform Stabilization, Artificial Horizon
- Antenna and Camera Pointing
- Health and Usage Monitoring of Vehicles
- Reconnaissance, Surveillance, and Target Acquisition
- Robotic Control
- Personnel Tracking

System Overview

The 3DM-GX3® -25 OEM offers a range of fully calibrated inertial measurements including acceleration, angular rate, magnetic field, deltaTheta and deltaVelocity vectors. It can also output computed orientation estimates including Euler angles (pitch, roll, and heading (yaw)), rotation matrix and quaternion. All quantities are fully temperature compensated and are mathematically aligned to an orthogonal coordinate system. The angular rate quantities are further corrected for g-sensitivity and scale factor non-linearity to third order. The 3DM-GX3® -25 OEM architecture has been carefully designed to substantially eliminate common sources of error such as hysteresis induced by temperature changes and sensitivity to supply voltage variations. Gyro drift is eliminated in AHRS mode by referencing magnetic North and Earth's gravity and compensating for gyro bias. On-board coning and sculling compensation allows for use of lower data output rates while maintaining performance of a fast internal sampling rate.

The **3DM-GX3**® -25 OEM is initially sold as a starter kit consisting of an AHRS module, USB communication and power cable, software CD, user manual and quick start guide. The circuit board form-factor provides thru-holes for mounting on larger circuit assemblies and custom TTL communication and power cables can be user fabricated or purchased from the factory.

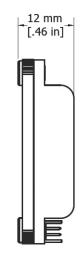
SENSING SYSTEMS

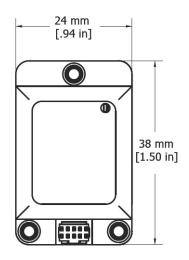


Specifications

Attitude and Heading				
Attitude heading range	360° about all 3 axes			
Accelerometer range	±5g standard			
Gyroscope range	±300°/sec standard			
Static accuracy	±0.5° pitch, roll, heading typical for static test conditions			
Dynamic accuracy	$\pm 2.0^\circ$ pitch, roll, heading for dynamic (cyclic) test conditions and for arbitrary angles			
Long term drift	eliminated by complimentary filter architecture			
Repeatability	0.2°			
Resolution	<0.1°			
Data output rate	up to 1000 Hz			
Filtering	sensors sampled at 30 kHz, digitally filtered (user adjustable) and scaled into physical units; coning and sculling integrals computed at 1 kHz			
Output modes	acceleration, angular rate, and magnetic field deltaTheta and deltaVelocity, Euler angles, quaternion, rotation matrix			
General				
A/D resolution	16 bits SAR oversampled to 17 bits			
Interface options	USB 2.0 / TTL serial (3.3 volts)			
Baud rate	115,200 bps to 921,600 bps			
Power supply voltage	3.1 to 5.5 volts			
Power consumption	80 mA @ 5 volts with USB			
Connector	Samtec FTSH-105-01-F-D-K			
Operating temperature	-40 °C to +70 °C			
Dimensions	38 mm x 24 mm x 12 mm			
Weight	11.5 grams			
ROHS	compliant			
Shock limit	500 g			
Software utility	CD in starter kit (XP/Vista/Win7 compatible)			
Software development kit (SDK)	complete data communications protocol and sample code			

IMU Specifications				
	Accels	Gyros	Mags	
Measurement range	±5 g	±300°/sec	±2.5 Gauss	
Non-linearity	±0.1 % fs	±0.03 % fs	±0.4 % fs	
In-run bias stability	±0.04 mg	18°/hr	—	
Initial bias error	±0.002 g	±0.25°/sec	±0.003 Gauss	
Scale factor stability	±0.05 %	±0.05 %	±0.1 %	
Noise density	80 µ <i>g</i> /√Hz	0.03°/sec/√Hz	100 µGauss/√Hz	
Alignment error	±0.05°	±0.05°	±0.05°	
User adjustable bandwidth	225 Hz max	440 Hz max	230 Hz max	
Sampling rate	30 kHz	30 kHz	7.5 kHz max	
Options				
Accelerometer range	±1.7 g, ±16 g, ±50 g			
Gyroscope range	±50°/sec, ±600°/sec, ±1200°/sec			





© Copyright 2013 LORD MicroStrain® MicroStrain®, FAS-A®, 3DM®, 3DM-DH®, 3DM-GX3® and 3DM-DH3™ are trademarks of LORD MicroStrain® Specifications are subject to change without notice.

Version 8400-0030 rev. 002